# CAT4 Cross Tabulation Guide – COPD patients with last visit 6-12 months and missing/overdue influenza and CDM review not recorded in past 12 months

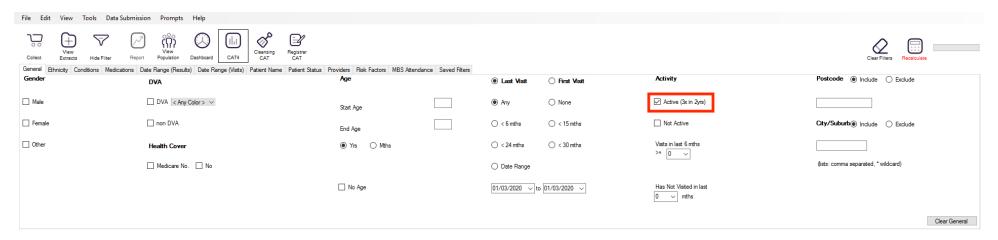
Select most recent data extract utilising the 'view extract' button - https://help.pencs.com.au/display/CG/Navigating+CAT4

If data extract > 1 month old, consider collecting a new data set to obtain up to date information - https://help.pencs.com.au/display/CG/COLLECTING+DATA+SETS

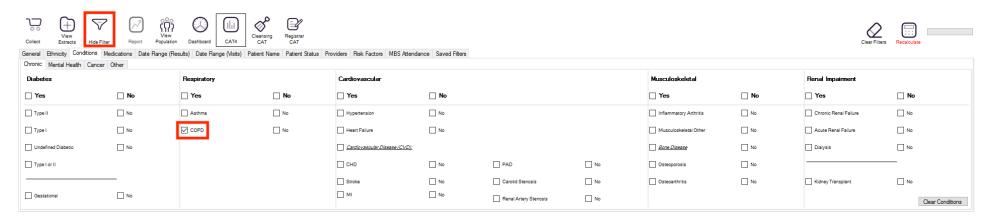


#### Step 1 – Define your population

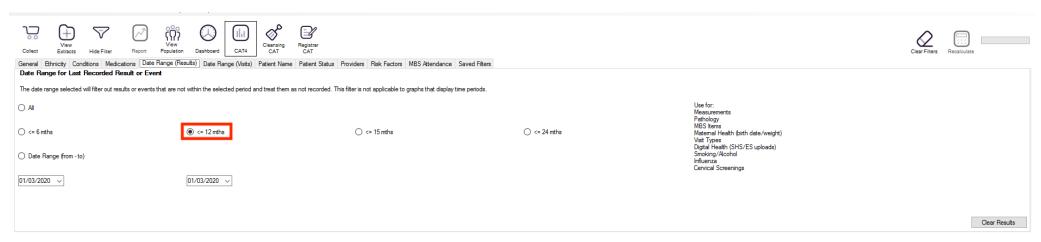
NB: Using the active patient filter will help narrow down current practice patients as it will only include patients who have attended the practice three or more times in the past 2 years.



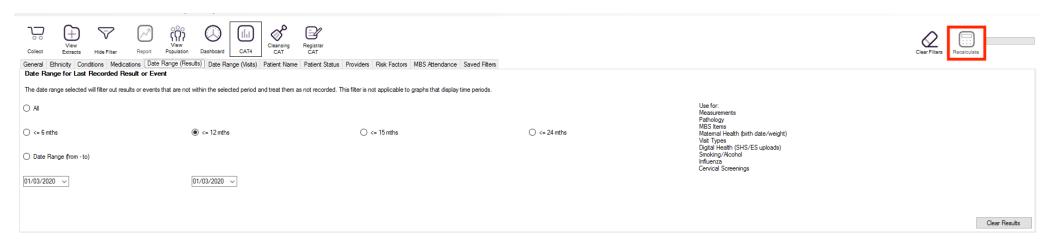
In the Filters section, under the conditions tab, select COPD - 'Yes'



# Under the Date Range (results) tab, select <=12 months

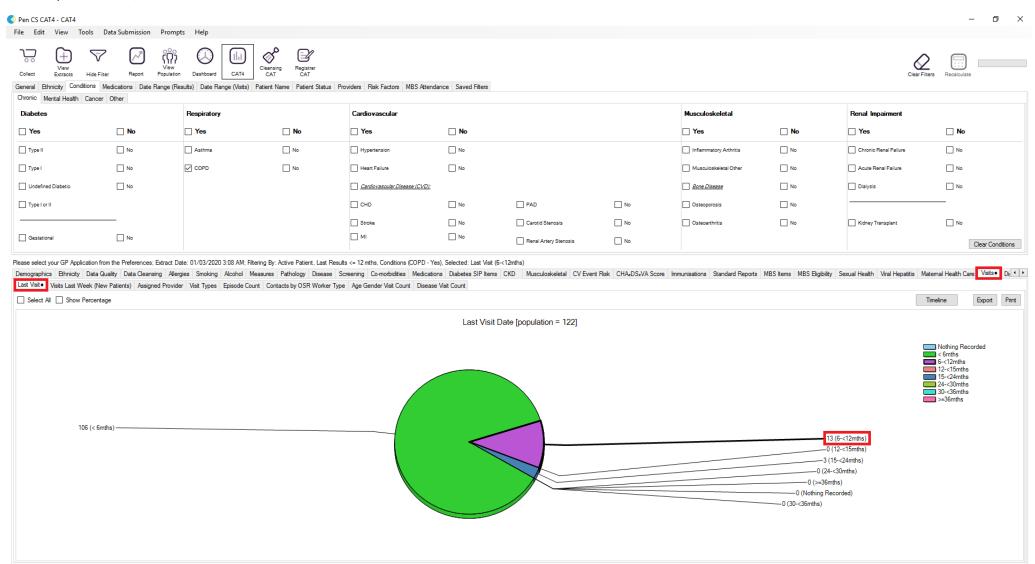


#### In the top right corner click 'Recalculate'

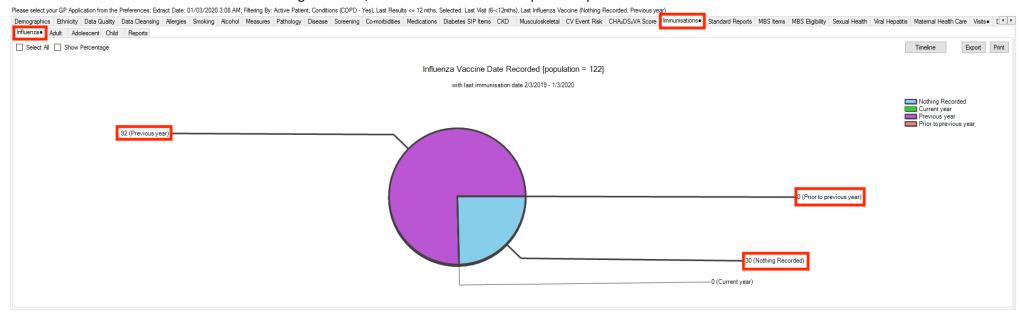


# Step 2 - Identify your measures

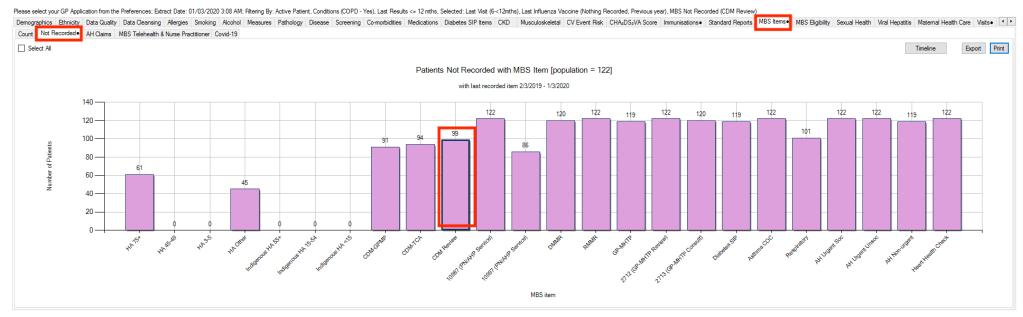
In the reports section, click on the Visits tab and click on the 6-12 months



#### Click on the Immunisations tab and select Nothing Recorded, Previous Year and Prior to previous year



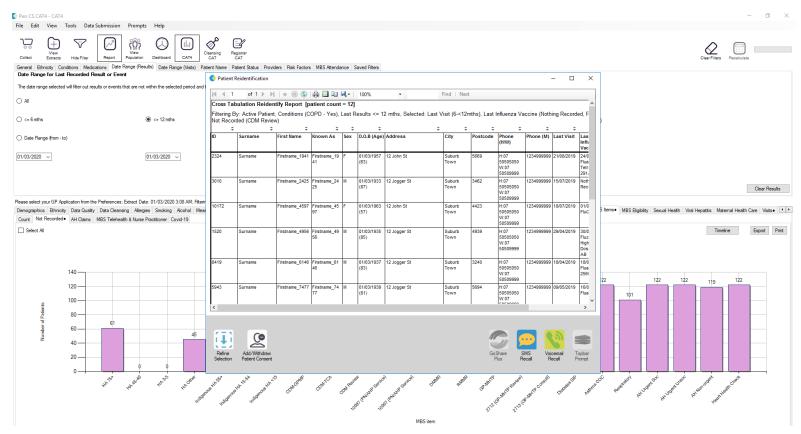
#### Click on the MBS items tab and then click on the not recorded tab. Select CDM review.



## Click on the report tab located near the top of the screen



A patient list report will open showing all COPD patients with a last visit 6-12months, Influenza missing/overdue and CDM review not recorded.



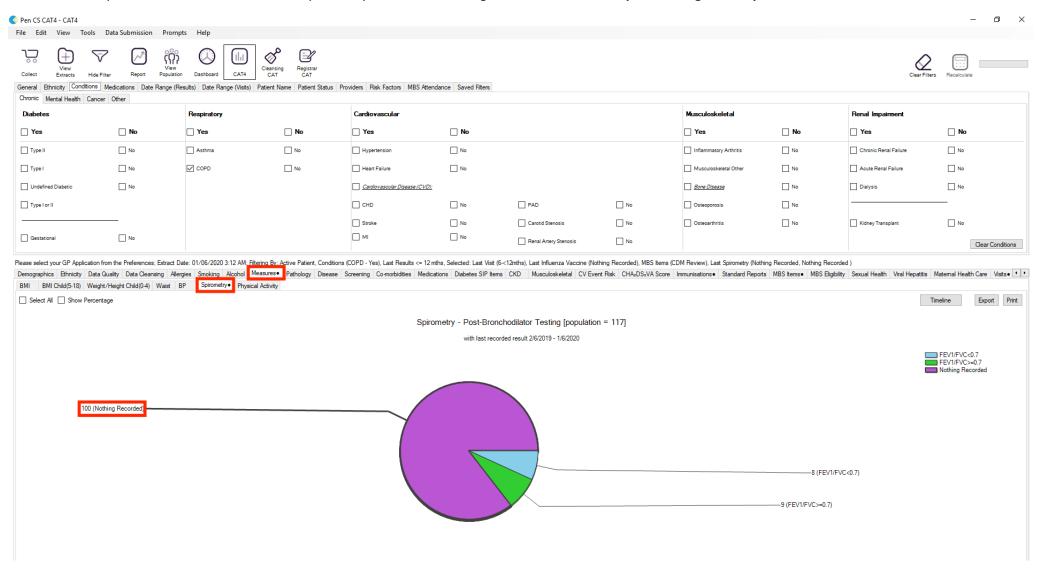
Suggestion – your patient list should ideally have between 50-100 patients. If your patient list has a higher number, consider proceeding to step 3

# Step 3 (optional) – To further narrow down your patient list please include one of the following options:

NB: A total of 5 items only can be used in a cross tabulation report

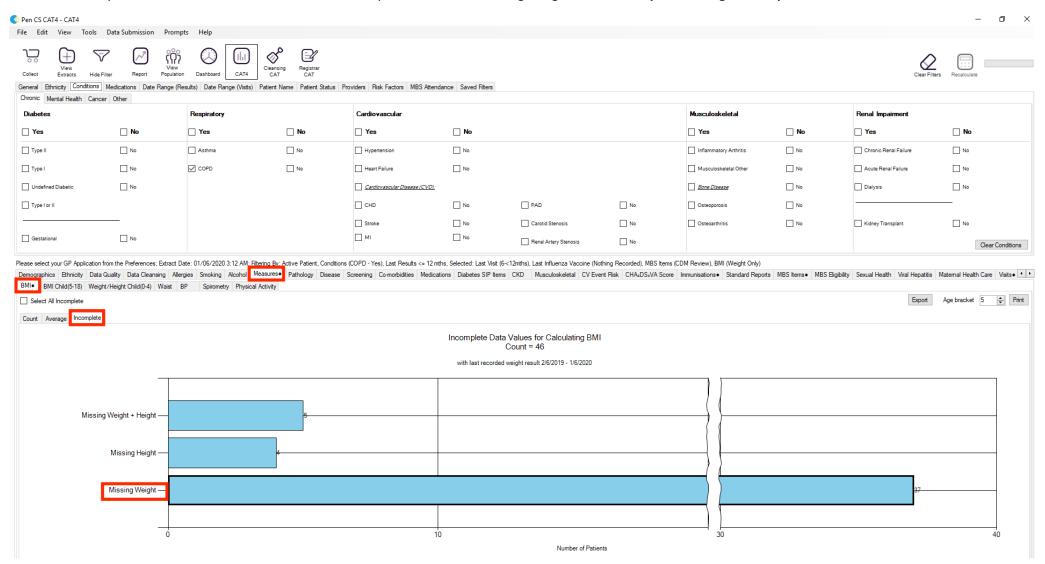
#### Option 1: No spirometry recorded

o In the report section click on Measures > Spirometry and select 'Nothing Recorded'. Click the report tab to generate patient list.



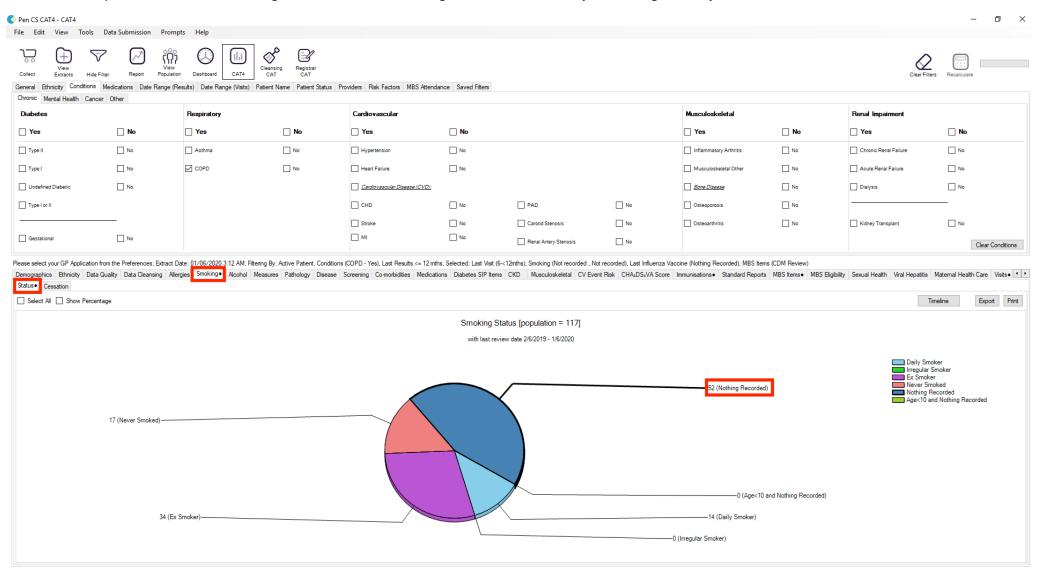
## Option 2: No weight recorded

o In the report section click on Measures > BMI > Incomplete and select 'Missing Weight'. Click the report tab to generate patient list.



## Option 3: No smoking status recorded

o In the report section click on Smoking > Status and select 'nothing recorded'. Click the report tab to generate patient list.



#### Option 4: Current smoker

o In the report section click on Smoking > Status and select 'Daily Smoker'. Click the report tab to generate patient list.

